



## 866.835.9859 | www.plyboo.com

Ceiling Type Information Sheet						
Ceiling Type	Definition	Plyboo Products Considerations	Information			
Lay in: hardware available from multiple manufacturers.	Square or Rectangular panel – typically sized at 2'x 2' or 2'x 4' – though some manufacturers offer other sizes.	This will work with most if not all Plyboo panel types. Refer to hardware manufacturer for specific weight and size requirements of ceiling systems.	Download Lay In Ceiling Drawing Source Edge LAY-IN			
C-Hanger: Hardware available from multiple manufacturers	C-Hanger attachment secured to back of Plyboo panel. This is then hung on heavy-duty T-Bar that is suspended per manufacturers respective guidelines.	Refer to hardware manufacturers' recommendations for quantity per size of panel. Panel depth must accept recommended hardware attachment. Some "Living Hinge" or "Linear Sound" panels may not work with this mounting system without additional strapping/material.	Download C-Hanger Attachment Drawing			
Direct attachment: GC specific or Star Hanger Systems	Direct attachment to an existing grid can be achieved in a number of ways.	Refer to hardware manufacturers' recommendations for quantity per size of panel. Panel depth must accept recommended hardware attachment. Some "Living Hinge" or "Linear Sound" panels may not work with this mounting system without additional strapping/material.	Download Direct Attachment to Grid Drawing			

This information is provided by Smith & Fong Plyboo for Informational purposes only.

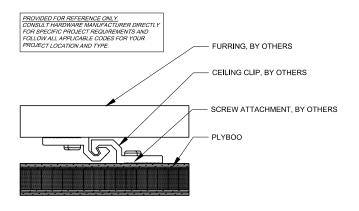


## 866.835.9859 | www.plyboo.com

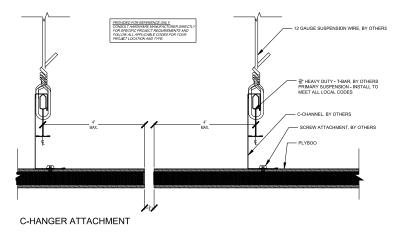
Ceiling Type Information Sheet						
Ceiling Type	Definition	Plyboo Products Considerations	Information			
Cable Restraint System: Fastmount/Sagutsune	Allows for drop down access without panel removal.	Refer to hardware manufacturers' recommendations for quantity per size of panel. Panel depth must accept recommended hardware attachment. Some "Living Hinge" or "Linear Sound" panels may not work with this mounting system because of minimum solid depth requirements.	<u>Download Cable</u> <u>Restraint Drawing</u> <u>Manufacturer Info</u>	CABLE RESTRART SYSTEM-QPEN		
Ceiling Clips: Star Hanger Systems	PLEASE NOTE: THIS PARTICULAR MOUNTING HARDWARE IS IN THE PROCESS OF BEING TESTED FOR EARTHQUAKE MOUNTING. TO BE COMPLETED IN 2017	PLEASE NOTE: THIS PARTICULAR MOUNTING HARDWARE IS IN THE PROCESS OF BEING TESTED FOR EARTHQUAKE MOUNTING. TO BE COMPLETED IN 2019	Download Direct Mount Drawing Star Hanger Information Installation Information	Pueseo, provide transmission Provide the provide transmission of the Provide transmission of the provide transmission Provide transmission of the provide transmission Provide transmission Provi		

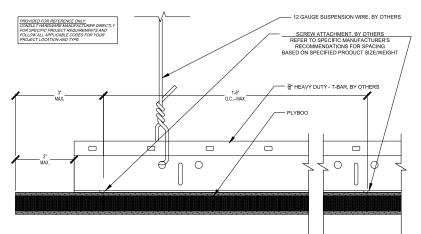


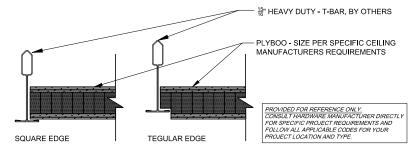
## 866.835.9859 | www.plyboo.com



DIRECT MOUNT ATTACHMENT - OPTION 1









DIRECT ATTACHMENT TO GRID

This information is provided by Smith & Fong Plyboo for Informational purposes only.