

8385 White Oak Avenue Rancho Cucamonga, CA 91730 909.483.0250 ph. | 909.483.0336 fx.

CLIENT: Smith & Fong

475 6th street

San Francisco, CA 94103

Test Report Number: RJ4879-1 Date: July 21, 2016

**SAMPLE ID:** The client identified the following test material as:

Plyboo Carved Reveal Panels.

SAMPLING DETAIL: Test Samples were submitted to the Laboratory directly by the client. No sampling or

sample preparation were observed by QAI staff.

**DATE OF RECEIPT:** Samples were received at QAI facilities on: July 12, 2016

**TESTING PERIOD:** July 19, 2016.

AUTHORIZATION: Testing was authorized by Stacy Willard for proposal MB-2016-031401R1

signed July 8, 2016

TEST REQUESTED: Perform standard flame spread and smoke density developed classification tests on

the sample supplied by the Client in accordance with ASTM Designation E84-15b, "Standard Method of Test for Surface Burning Characteristics of Building Materials". The foregoing test procedure is comparable to UL 723, ANSI/NFPA No. 255, and UBC

No. 8-1.

TEST RESULTS: Flame Spread Smoke Developed

45 200

**CONCLUSION:** When tested in accordance to ASTM E84-15b the tested material resulted in a Class

'B'. Detailed test results are presented in the subsequent pages of this report

Prepared By

Brian Ortega

Brien Estaga

Signed for and on behalf of QAI Laboratories, Inc.

Drew Mersereau



CLIENT: Smith & Fong
Report Number: P 1/870-1

Test Report Number: RJ4879-1 Date: July 21, 2016

Page 2 of 7

**SCOPE:** This fire-test-response standard (ASTM E84 -15b) used for the comparative surface burning behavior of building materials is applicable to exposed surfaces such as walls and ceilings. The test is conducted with the specimen in the ceiling position with the surface to be evaluated exposed face down to the ignition source. The material, product, or assembly shall be capable of being mounted in the test position during the test. Thus, the specimen shall either be self-supporting by its own structural quality, held in place by added supports along the test surface, or secured from the back side. The purpose of this test method is to determine the relative burning behavior of the material by observing the flame spread along the specimen. Flame spread and smoke developed index are reported. However, there is not necessarily a relationship between these two measurements.

**USE:** The use of supporting materials on the underside of the test specimen has the ability to lower the flame spread index from those which might be obtained if the specimen could be tested without such support. These test results do not necessarily relate to indices obtained by testing materials without such support.

Testing of materials that melt, drip, or delaminate to such a degree that the continuity of the flame front is destroyed, results in low flame spread indices that do not relate directly to indices obtained by testing materials that remain in place.

This standard is used to measure and describe the response of materials, products, or assemblies to heat and flame under controlled conditions, but does not by itself incorporate all factors required for fire-hazard or fire-risk assessment of the materials, products, or assemblies under actual fire conditions.

PROCEDURE: The test is conducted in accordance with ASTM E84-15b. A brief overview of the method is as follows: The test specimen, a material between 20 and 24 inches in width by 24 feet +/- 12 inches in length is loaded onto the water cooled ledge of the fire test chamber. The fire test chamber is a rectangular horizontal duct with a removable lid. The inside dimensions are 17 3/4 inches +/- 1/4" wide by 12 inches +/-1/2" deep by 25 feet long. The sides and base of the chamber are lined with an insulated firebrick with pressure tight observation windows down one side for a technician to observe flame progression during the duration of the 10-minute test period. The chamber lid is lowered into test position with non combustible concrete board placed between the specimen and chamber lid. A draft of 240 feet per minute which is maintained inside the test chamber throughout the test period by the means of an electronic fan afterburner and an electronically controlled damper door system located downstream of the test chamber in the exhaust ducting. The test is started when the test flame is ignited at the front of the test chamber. An electronic photocell system located in the exhaust system downstream from the test chamber is used to plot the smoke developed for use in calculating the smoke developed index while a technician plots the flame spread distance used in determining the flame spread index. The test is run for the 10 minute duration or until the flame spread has reached the end of the test chamber. (See Diagrams in the Appendix of this report.)



CLIENT: Smith & Fong Test Report Number: RJ4879-1

Date: July 21, 2016

Page 3 of 7

#### PREPARATION AND CONDITIONING:

The Sample Material was delivered to QAI in (3) 24" wide by 8 foot long specimens conforming to the chamber dimensions. (See Photos in Appendix of this report)

#### **ASTM E84 TEST RESULTS:**

#### **MOUNTING METHOD:**

Samples were Stacked end to end to meet the 24 foot requirement and were self-supported on the test ledge.

CLIENT: Smith & Fong DATE: 7/19/2016

**SAMPLE ID:** Plyboo Carved Reveal Panels.

SAMPLE IGNITION: 01:20 Minutes / Seconds

MAX FLAME FRONT: 16.0 Feet

TIME TO MAXIMUM SPREAD: 07:57 Minutes / Seconds

TEST DURATION: 10 minutes, 00 seconds

**SUMMARY:** FLAME SPREAD: **45** 48 Unrounded

SMOKE DEVELOPED: 200 218 Unrounded

#### **OBSERVATIONS:**

Sample was resistant to ignition until 1:20 when the sample ignited and flame progressed down chamber.

#### **CALIBRATION DATA:**

Time to Ignition of Last Red Oak (sec): 54
Red Oak Smoke Area (%A\*Min): 152
Total Fuel Burned (ft³) 50.2



CLIENT: Smith & Fong Test Report Number: RJ4879-1 Date: July 21, 2016

Page 4 of 7

#### **SUMMARY OF ASTM E84 RESULTS:**

Because of the possible variations in reproducibility, the results are adjusted to the nearest figure divisible by 5. Smoke Density values over 200 are rounded to the nearest figure divisible by 50.

In order to obtain the Flame Spread Classification, the above results should be compared to the following table:

NFPA CLASS	IBC CLASS	FLAME SPREAD	<b>SMOKE DEVELOPED</b>
A	Α	0 through 25	Less than or equal to 450
В	В	26 through 75	Less than or equal to 450
С	С	76 through 200	Less than or equal to 450

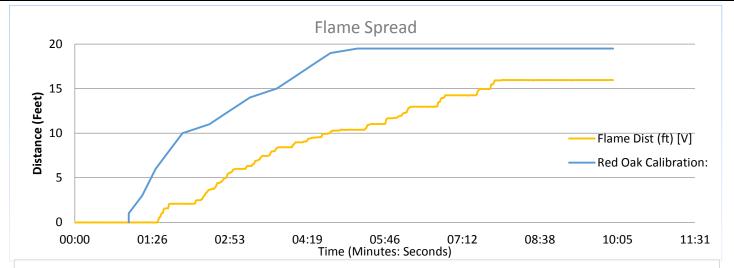
#### **BUILDING CODES CITED:**

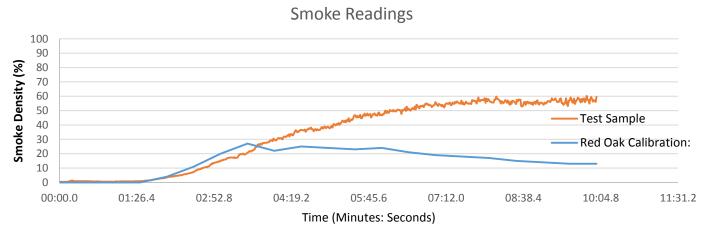
- 1. National Fire Protection Association, ANSI/NFPA No. 101, "Life Safety Code"
- 2. International Building Code, Chapter 8, Interior Finishes, Section 803.

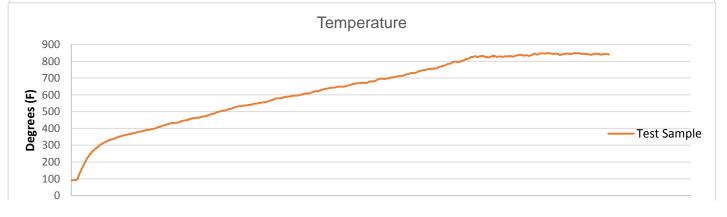


CLIENT: Smith & Fong Test Report Number: RJ4879-1 Date: July 21, 2016

Page 5 of 7









CLIENT: Smith & Fong

Test Report Number: RJ4879-1

Date: July 21, 2016

Page 6 of 7

## **APPENDIX**

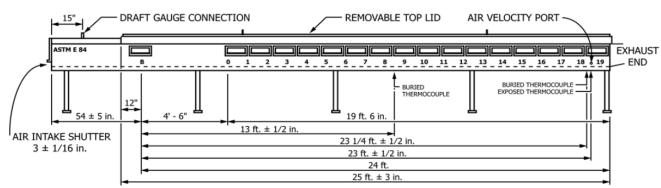
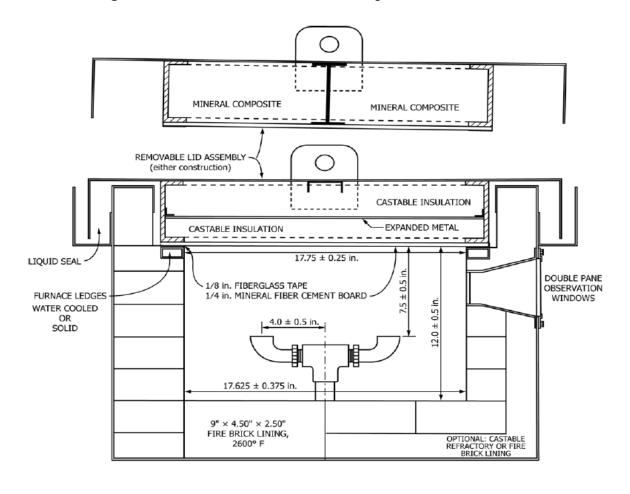


Diagram 1. Lest Chamber side view showing critical dimensions.



## **Diagram 2.** Test Chamber looking down chamber showing critical dimensions.

THIS REPORT IS THE CONFIDENTIAL PROPERTY OF THE CLIENT ADDRESSED. THE REPORT MAY ONLY BE REPRODUCED IN FULL. PUBLICATION OF EXTRACTS FROM THIS REPORT IS NOT PERMITTED WITHOUT WRITTEN APPROVAL FROM QAI. ANY LIABILITY ATTACHED THERETO IS LIMITED TO THE FEE CHARGED FOR THE INDIVIDUAL PROJECT FILE REFERENCED. THE RESULTS OF THIS REPORT PERTAIN ONLY TO THE SPECIFIC SAMPLE(S) EVALUATED.



CLIENT: Smith & Fong Test Report Number: RJ4879-1

Date: July 21, 2016

Page 7 of 7



Photo 1. Surface of Specimen Tested.

\*\*\*<<<END OF TEST>>>\*\*\*

* Company:	Smith & Fong
* Address:	475 6th street
	San Francisco, CA 94103
Phone:	415-896-0577
Cell Phone:	
Fax:	
Email:	stacy@plyboo.com
* Authorization for test I	Stacy Willard

RJ4879-1

Instructions: 1) Run the test, and make si

- 2) Press the import Data bu
- 3) Update the inputs note in

4)

**Enter Noted data in this table** 

Proposal Number *	MB-2016-031401R1
Acceptance Date: *	Friday, July 08, 2016

SAMPLE ID	Plyboo Carved Reveal Panels.

SAMPLE DETAIL	directly by the client. No sampling or sample		
Date of Sampling:			
Sampled By:			QAI Employee
Sampling Detail *	tested		Sampled or Tested

* Date Samples received	7/12/2016
-------------------------	-----------

**Project Number** 

Computer Date:	7/19/2016	
Date of Test*	7/19/2016	

Test Method: *	ASTM E84	
Tested Version *	15b	
Test Description *	"Stand	ard Method of Test for Surface Burning

Technician	Brian Ortega
	Drew Mersereau
Technician Title:	Fire Technician
Supervisor Title:	Laboratory Supervisor

Preperation and	The Sample Material was delivered to QAI in (3)
Conditioning	24" wide by 8 foot long specimens conforming to

IWALINTINA MATNAA	Samples were Stacked end to end to meet the 24 foot		
	requirement and were self-supported on the test ledge.		

Ignition time	0.00	Enter in seconds
Ignition time	0:00	Enter in seconds

Obersevations	nition until 1:20 when the sample ignited and flame p
---------------	---



# 86400

## **Red Oak Calibration:**

	Flame Spread Data							Smoke Do	
me Regress	Distance	tance Time		Time		Area (ft	-min.)	% Light	Ti
Enter "R"	(ft)	min	sec.	Seconds	MM:SS	Progression	Regression	Absorptio	min
IGNITION				0.00	00:00	0	0	0	0
	0	1	0	60.00	01:00	0.00	0.00	0	0
	1	1	0	60.00	01:00	0.00	0.00	0	1
	3	1	15	75.00	01:15	0.50	0.00	0	1
	6	1	30	90.00	01:30	1.13	0.00	4	2
	8	1	45	105.00	01:45	1.75	0.00	11	2
	10	2	0	120.00	02:00	2.25	0.00	20	3
	10.5	2	15	135.00	02:15	2.56	0.00	27	3
	11	2	30	150.00	02:30	2.69	0.00	22	4
	12	2	45	165.00	02:45	2.88	0.00	25	4
	13	3	0	180.00	03:00	3.13	0.00	24	5
	14	3	15	195.00	03:15	3.38	0.00	23	5
	14.5	3	30	210.00	03:30	3.56	0.00	24	6
	15	3	45	225.00	03:45	3.69	0.00	21	6
	16	4	0	240.00	04:00	3.88	0.00	19	7
	17	4	15	255.00	04:15	4.13	0.00	18	7
	18	4	30	270.00	04:30	4.38	0.00	17	8
	19	4	45	285.00	04:45	4.63	0.00	15	8
	19.25	5	0	300.00	05:00	4.78	0.00	14	9
	19.5	5	15	315.00	05:15	4.84	0.00	13	9
	19.5	10		600.00	10:00	92.63	0.00	13	10

Max Flame Front Progression Before Regression, (ft):

Total Area: 146.75 FSI: 101.55

Reported FSI: 100



under and Data (frame Internation)				
veloped Data (from Integrator)				
ne	Time,			
sec.	min.	MM:SS	ea (%LA-mi	
	0.00	00:00	0.00	
30	30.00	00:30	0.00	
	60.00	01:00	0.00	
30	90.00	01:30	0.00	
	120.00	02:00	1.00	
30	150.00	02:30	3.75	
	180.00	03:00	7.75	
30	210.00	03:30	11.75	
	240.00	04:00	12.25	
30	270.00	04:30	11.75	
	300.00	05:00	12.25	
30	330.00	05:30	11.75	
	360.00	06:00	11.75	
30	390.00	06:30	11.25	
	420.00	07:00	10.00	
30	450.00	07:30	9.25	
	480.00	08:00	8.75	
30	510.00	08:30	8.00	
	540.00	09:00	7.25	
30	570.00	09:30	6.75	
	600.00	10:00	6.50	

Red Oak Area: 151.75

Burn Date: